Felt Food - Breakfast set©

Round Pancake ~



Start with 2 layers of felt (pancake colored). Will quilt details so use appropriate thread. Trim.

Bunny Cake ~



Start with 2 layers of felt (pancake colored). Will quilt details so use appropriate thread. Trim.

Bear Cake ~



Start with 2 layers of felt (pancake colored). Will quilt details so use appropriate thread. Trim.

Waffle ~



Start with 2 layers of felt (pancake colored). At the first pause you will put on the brown colored felt. Trim.

Syrup ~



Start with 2 layers of felt. Purple for blueberry syrup, red for strawberry,

brown for maple, etc. Will quilt details so use appropriate thread. Trim.

Pats of Butter ~



Start with 2 layers of felt (butter color). Will quilt around squares only, no details.

Fried Egg ~



Start with 2 layers of felt (eggcolor). At the first pause you will put on the egg yolk colored felt. Trim.

(You could make green eggs and ham)

Ham slice ~



Start with 2 layers of felt (ham color). First pause put on center bone color. Trim.
Second pause, put on lighter pink color. Trim.

Bacon ~




Start with 2 layers of felt (bacon fat color). At first pause you will put on the meat colored felt. Trim.

Sausage Link ~



Start with 2 layers of felt (sausage colored). Will quilt details so use appropriate thread

Toast ~



Start with 2 layers of felt (toast color). It will stitch extra around the outside edges to create the crust, so use appropriate thread

Spreads ~







Start with 2 layers of felt (spread color). You could use blue, purple, red, pink,

brown (peanut butter), honey, etc. It will quilt details so use appropriate thread

Bagel ~



Start with 2 layers of felt (bagel color). At first pause put on the cream cheese colored fabric.


Be sure to trim out the inside the hole of the bagel.

Cinnamon Roll ~



Start with 2 layers of felt (roll color). Will quilt in swirl of cinamon sugar so use appropriate thread color.

Toaster Pastry ~




Start with 2 layers of felt (pastry color). At first pause put on frosting color. It will quilt details so use appropriate thread color. You could make these will all sorts of different frosting colors.

Orange Slice ~



Start with 2 layers of felt (orange rind color).
At first pause will put on orange guts color. It will quilt details so use appropriate thread color.

Grapefruit ~




Start with 2 layers of felt (grapefruit rind color).

At first pause will put on grapefruit guts color. It will quilt details so use appropriate thread color.

Tea Bag ~



Start with 2 layers of felt (tea bag color)



Will quilt details so use appropriate contrasting thread color. After done

cut out tea bag and label leaving 1/8 ro ¼ inch all around. On tea bag fold in on stitching lines, and tack top together. Add string to label and add to tea bag.